

# **Business E-Visa Help Sheet**

Please be advised the webpage works best in Google Chrome.
Only use the 'Previous' and 'Next' buttons to navigate through the application.

## **STEP 1: PERSONAL DETAILS**

Complete all of your personal details here including your <u>full</u> name and current address. NB – Do not put a space in the post code

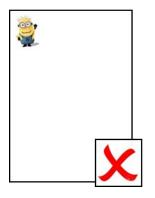
### **STEP 2: PASSPORT DETAILS**

Complete all of your passport details. You must have 6 months validity left on your passport. If you do not have 6 months left please contact us.

Upload a jpeg format photo that clearly shows your face. We do not accept: images surrounded by blank space; group photos or images from passport scans with holograms visible.

NB - Do not include hash (#) in the file name.

#### Photos we don't like to receive:








### Photos we do like to receive:





#### **STEP 3: VISA DETAILS**

#### **BUSINESS VISA CONDITIONS OF ENTRY**

This visa allows a single stay for up to a maximum period of two months. This is applicable for persons wishing to visit Ascension to undertake short term business or to consult temporarily with one of the employing organisations based on Ascension.

#### **Short Term Business**

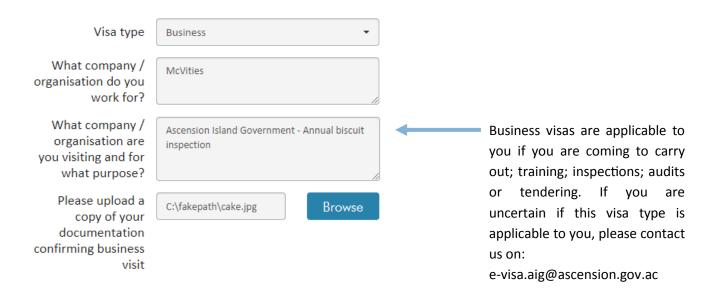
For stays of 1 - 14 days validity.

To enable business representatives to visit Ascension Island as part of their work related activities (training; inspections; audits or tendering) for a period of 14 days or less. The requirement to register with the Director of Resources and pay income tax liability is waived for holders of this visa.

### **Long term Business**

For stays longer than 14 days.

To enable business representatives to visit Ascension Island as part of their work related activities (training; inspections; audits or tendering). There is a requirement to register with the Director of Resources and pay income tax. Maximum period two months.



#### **STEP 4: DECLARATIONS**

Complete the declarations.

It is an offence under the Entry Control (Immigration) Ordinance to make a statement which you know to be false, or not believe to be true, in order to obtain an Ascension Island e-visa.

✓ I understand that if I have employed deception in this application or not disclosed relevant information any visa issued to me could be revoked

Do you have medical insurance cover to provide for your own (and your dependants') health and welfare, to include any pre-existing conditions and medical evacuation via air?



If you have already arranged medical insurance please provide details below (Name of Company, Policy Number, Phone number for claims, Period of validity)

Insurance Provider
Insurance Policy Number: A123456
Valid dates: 6th September - 15th October 2018
Medical evacuation minimum cover of £500,000 is included

Provide your insurance policy details. If you do not have an insurance policy in place at time of applying we will request the details from you before processing your application.

It is compulsory for insurance to include a minimum of £500,000 medical evacuation cover.

NEXT

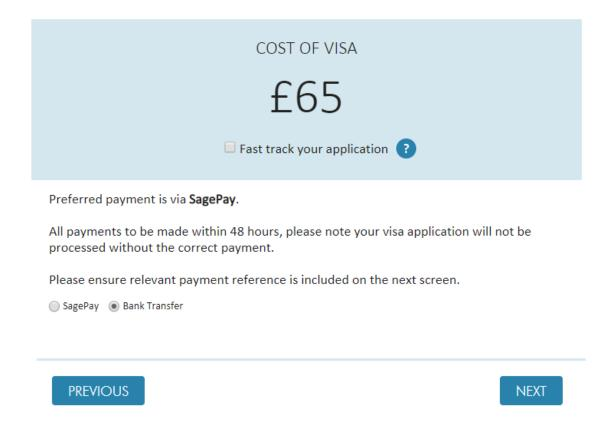
**PREVIOUS** 

#### **STEP 5: REVIEW**

Take the chance to review all the information you have provided and make sure it is correct and then select your preferred payment method. Payment can be completed by either SagePay or Bank Transfer.

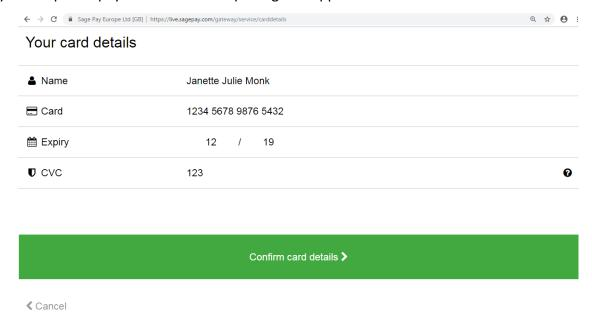


- That the information given on this form whether input by myself, input on my behalf by a third party or automatically pre-populated is complete and correct to the best of my knowledge and belief.
- The documents supplied with this application are genuine and the statements I
  have made with this application are truthful.
- I have read and understood the terms of application as listed on the FAQ page.
- That, I understand and agree with the above declarations and hereby apply for a visa/entry clearance to Ascension Island.

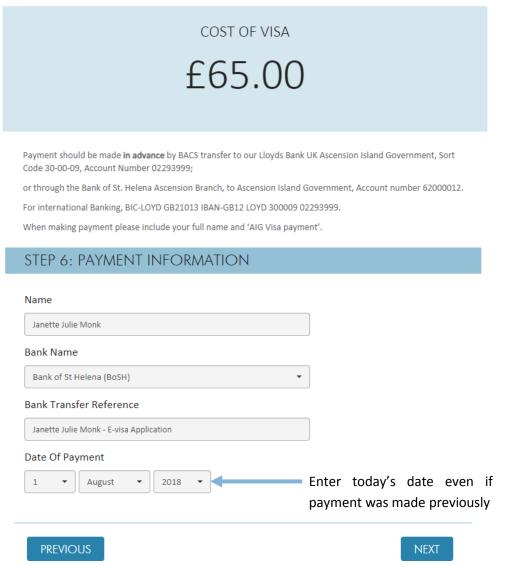


#### **STEP 6: PAYMENT INFORMATION**

SagePay will require a payment before completing the application.



Bank transfer will allow you to pay at your own convenience. The application process will be completed but we will not process the application until we receive receipt of the funds in our account.



If you require any further guidance on completing this form please contact: e-visa.aig@ascension.gov.ac